
The Wright Skills

Pre-K

Blackline Masters for Sample Lesson

Lesson 31
Sounds and Letter *Zz*


Directions: Children tell what the zebra is doing in each picture. If the activity begins with the /z/ sound, children should give the zebra stripes. (*zip, zero, zoom on a bike*) If the word does not begin with the /z/ sound, they should leave the zebra without stripes.



Directions: One Z or z is hidden in the stripes of every zebra. Children find the letter and trace over it.









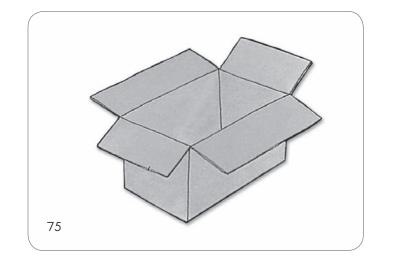









































zebra

Name_____





Directions: Help children use words from the rhyme to tell what each picture shows.



Directions: Help children name the pictures. Tell them to write z on the line if the picture name begins with the /z/ sound, write v if the picture name begins with the /v/ sound, and write r if the picture name begins with the /r/ sound.



