The Wright Skills





Pre-K

Blackline Masters for Sample Lesson

Lesson 18 Sounds and Letter Dd


Name




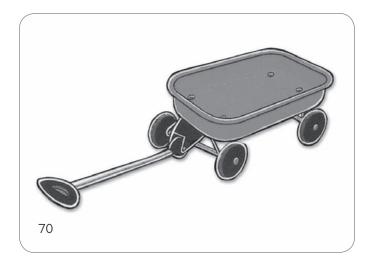


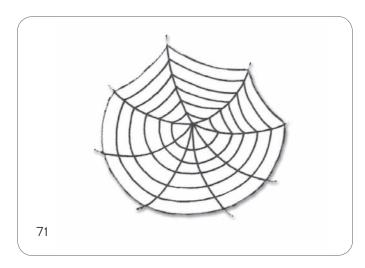
Directions: Children color and cut out the dinosaurs. If the dinosaur has a *D* or *d* on it, they paste it on a door.

Directions: Tell children that only animals whose names begin like *dinosaur* can join in the dinosaur dance. Say each picture name. Children color the pictures of animals whose names begin like dinosaur. (duck, dog, donkey) Have pairs of children take turns making up sentences or a little story about the dancing animals.





















Directions: Help children name each picture. Have them circle the picture in each row that begins with the /d/ sound.

Directions: Help children use words from the rhyme as they tell what they see in each picture.











Copyright © 2007 Wright Group/McGraw-Hi













The **McGraw·Hill** Companies