The Wright Skills


Pre-K

Blackline Masters for Sample Lesson

Lesson 17
Sounds and Letter Ww



















Directions: Discuss the wolf's activities with children (row 1: waving, swimming, walking; row 2: sleeping, wiggling, reading; row 3: winking, washing, fishing). Children color the wolf if it is doing something that begins with the same sound as wolf. (waving, walking, wiggling, winking, washing)

Name


Wild Woods






Directions: Read the title to children. Children trace the *W*'s in the title. Then they find out who lives in the Wild Woods by coloring and cutting out the animals and saying each picture name. If the animal has a *W* or *w* on it, children paste it in the woods. (woodpecker, woodchuck, worm, weasel)































Directions: Children use words from the rhyme to tell what they see in each picture.



Directions: Help children identify the pictures. Tell them to draw a line from each picture that begins with the /w/ sound to the Ww in the center of the page.

