ASSESSMENT











Assessment Plan for Making AYP

Imagine It! features a four-part, ongoing cycle of assessment for making AYP.

.....

Administer
the initial Benchmark
Assessment as a screener
to target students who are
at risk of failing end of
year measures.

Screen

Diagnose
students' strengths
and weaknesses, and
differentiate instruction
according to their
abilities.

Diagnose and Differentiate

Diagnosing,
differentiating
instruction, and
monitoring progress
is an ongoing cycle.

Monitor progress
weekly, monthly, or any
time as needed with both
formal and informal

Monitor **Progress**

Measure Outcomes

Administer summative Assessments such as Lesson, Benchmark, or state assessments to measure student outcomes.

Assessment Resources

The following tools are available to support the *Imagine It!* Assessment Plan. (All products can be state-specific.)



(Grades 1 & 4 shown)



(Grades 2 & 5 shown)





Wireless Generation® provides instructional recommendations tied to leading experts and the Imagine It! reading program. Various reports are available including:

- Individual Student Reports
- Class Reports

eAssess CD-ROM with ExamView® State-Specific **Test Generator**



ExamView[®] creates tests and exams for students according to state-specific requirements.

- Create, save, and edit tests from scratch or by using test-creation "wizards"
- Create, save, and edit multiple question banks



eAssess Online

> eAssess includes a library of instructional recommendations from leading experts, based on individual student scores and response patterns. Multiple assessment formats include:

- Online or paper assessments Teacher-directed questions
- Multiple choice • Short answer
- Oral fluency
- Extended response
- On-demand writing prompts

Screen

The assessment plan for *Imagine It!* begins with a benchmark assessment to screen students at the beginning of instruction. This provides a meaningful view of each student's strengths and needs so you have a strong idea of where students may require additional help or face challenges throughout the year.

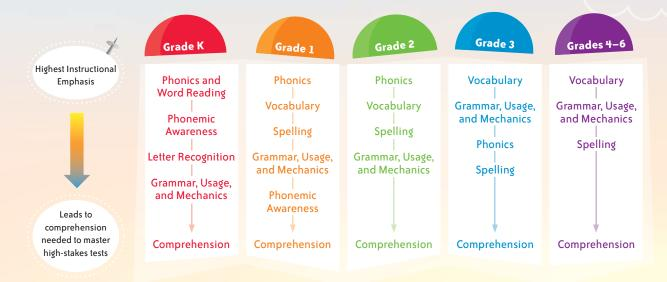


Additional benchmarks are administered at intervals as follows:

- At the end of units 2, 4, 6, 8, and 10 in Grades K and 1 (six total assessments)
- At the end of each unit in Grades 2-6 (seven total assessments)

These benchmark tests show where students stand at any point in the year and predict future performance both in the classroom and in high-stakes testing.

The charts below show the scoring for benchmarks by grade level. Each benchmark assessment also has a separate oral fluency assessment. Additionally, Grades 2–6 feature an expository writing prompt administered during the first, fourth, and final benchmark tests.



Diagnose and Differentiate

The second phase of the *Imagine It!* assessment plan focuses on identifying strengths and weaknesses so the appropriate instruction can be administered according to abilities. Informal observations and results of the lesson and benchmark assessments are used to determine differentiating instruction activities individually and in small groups.



This chart shows Differentiating Instruction opportunities to be used after assessments.



3 Monitor Progress

Part three of the plan provides opportunities for progress monitoring that shows you where students are at any point in the year. Between benchmarks, weekly lesson assessments are conducted to monitor students' skills in the areas of:

- Comprehension
- Vocabulary
- · Word structure elements
- Phonics

- · Oral fluency assessment
- · Grammar, usage, and mechanics
- Writing

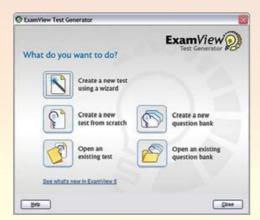
Clear criteria for evaluation are provided along with recommendations for differentiating instruction activities. **ExamView**®, a bank of test questions, is also available so you can develop customized alternative assessments.



Imagine It! is also filled with helpful assessment tools to provide ways to monitor progress day-to-day:

- Comprehension rubrics
- Writing rubrics
- Oral fluency
- Online assessments

- Observation checklists
- Skills workbooks
- Inquiry rubrics
- ExamView®



eAssess CD-ROM with Exam*View®* State-Specific Test Generator



4

Measure Outcomes

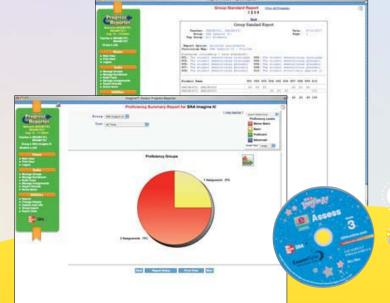
Part four of the *Imagine It!* assessment plan focuses on measuring student outcomes against state standards to ensure students are working on level with material commonly measured on state tasts.

- Multiple testing formats are used to assess student growth and results in a variety of ways, including:
 - Online or paper assessments
 - Multiple choice
 - Short answer
 - Extended response

- Teacher-directed questions
- Oral fluency
- On-demand writing prompts
- Models are provided for short-answer and extended-response questions with a rationale for scoring so you have a direct and accurate method for scoring.
- Works with mCLASS®:DIBELS® handheld-to-web technology, available from Wireless Generation®, enabling:
 - Easier, faster assessment with automated prompting, integrated timing, and immediate results
 - Simple sync capabilities speed delivery of Web-based reporting for instruction, data, and Reading First reporting
 - Item-level detail reports help teachers identify behaviors requiring attention, and select activities for remediation or acceleration
 - Integrated Progress Monitoring for students performing below benchmark and evaluation of students' response to intervention
 - Instructional prescriptions tied to leading experts and the *Imagine It!* reading curriculum



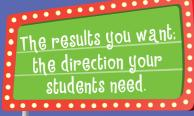


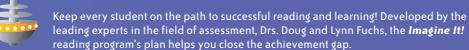


eAssess Online (also available on CD-ROM)









- Gives you the tools to monitor progress and build students' skills
- Provides meaningful results and direction for each student
- Includes a four-part assessment plan that closes the gap and prevents students from slipping behind



Contact your SRA sales representative for more details.

ImagineItReading.com

Making the Difference 1-888-SED-4543

