Placement Test

The Placement Test provides for three outcomes:

- 1. The student lacks the necessary skills to place in *Essentials for Algebra.*
- 2. The student places at lesson 1 of *Essentials for Algebra.*
- 3. The student places at lesson 16 of *Essentials for Algebra.*

The test has two sections: A and B.

- 1. Results from Section A determine the following:
 - a) The student lacks the necessary skills to place in *Essentials for Algebra*.
 - b) The student places at lesson 1.
 - c) The student should take Section B of the Placement Test.
- 2. Results from Section B determine the following:
 - a) The student places at lesson 1.
 - b) The student places at lesson 16.

Administering the Placement Test

DIRECTIONS

I'm going to pass out a test. Do not write anything until I tell you to start.

(Pass out section A.)

Write your name at the top.

You'll write your answers in pen, not pencil. You can use the front of the sheet or the back to figure out answers. Write your final answer to each problem in the box or where the answer belongs.

You have 12 minutes to complete the test, starting now.

(Time students. Monitor their performance.) (At the end of 12 minutes) Stop. You're going to score your own tests. Exchange papers with a neighbor. \surd

You'll write **C** next to each answer that is correct and **X** next to each answer that is wrong.

Part 1, item **a:** The answer is 4.

(Repeat for remaining items.)

 Key: b. zero
 c. 5
 d. 3
 e. 7
 f. 2

 g. 127 should not be circled.

 h. 48 should be circled.

 i. 150 should be circled.

 j. 483 should not be circled.

 k. 536 should be circled.

 l. 5
 m. 8
 n. 6
 o. 3
 p. 7
 q. 7
 r. 3

 s. 8
 t. 9
 u. 6

(Repeat for remaining items.)

Key: b: 2798	c: 232	d: 364	e: 321	f: 379
g: 302	h: 1/4	i: 6/5 c	or 1 and	1/5
j: 5/72	k: 42/25 or 1 and 17/25.			

Count all items marked with an X.

Write that number in the score box at the top of the test.

(Observe students and give feedback.)

(Collect papers.)

(Pass out Section B to all students who missed 0–8 items.)

Raise your hand when you're finished. I'll pick up your test.

(Students who take Section B may require 30 minutes to complete all items.)

(Collect and grade tests.)

Placement Test Criteria

SECTION A

Section A consists of 2 parts and 32 items. Placement is determined by totaling the errors made.

CRITERIA

- Students who miss a total of 0–8 items should take Section B of the Placement Test.
- Students who miss a total of 9–11 items place at Lesson 1.
- Students who miss a total of 12 or more items do not have sufficient skills to place in *Essentials for Algebra*.

Section B consists of 8 parts and 40 items. All the items in Section B involve skills that are taught in the first 15 lessons of *Essentials for Algebra*. Students who demonstrate these skills are placed at Lesson 16. Students who do not demonstrate sufficient mastery are placed at Lesson 1. A student is placed at Lesson 1 by failing too many parts or by failing too many items.

CRITERIA FOR PARTS

- Passing criterion for Parts 1–4: Students make no more than 2 errors on each part.
- Passing criterion for Part 5: Students make errors on no more than 2 **rows.**
- Passing criterion for Part 6: Students make errors on no more than 2 **equations.**
- Passing criterion for Parts 7 and 8: Students make no more than 1 error on each part.

PLACEMENT CRITERIA

- Students who fail 3 or more parts place at Lesson 1.
- Students who make 12 or more errors place at Lesson 1.
- Students who fail 2 or fewer parts **and** who make 11 or fewer total errors place at Lesson 16.

Use the Placement Test Summary Chart on page 159 to record each student's performance and determine the placement for each student.

Placement Test Summary Chart

	Student Names					
Sectio	n A (number of errors)					
Select 1 of these	12 or more errors: Insufficient skills					
	9–11 errors: Place at Lesson 1.					
	0–8 errors: Present Section B.					
Sectio	n B					
	items) number of errors if 3 or more errors.					
	items) number of errors if 3 or more errors.					
	items) number of errors if 3 or more errors.					
	items) number of errors if 3 or more errors.					
	items) number of errors if 3 or more rows.					
	items) number of errors if 3 or more equations.					\square
	items) number of errors if 2 or more errors.					
	items) number of errors if 2 or more errors.					\square
Number	of Parts Failed (total checks)					
	e parts failed: Lesson 1.					
Total Err	ors in Section B					
12 or mo Place at	re errors: Lesson 1.					
11 or few	fewer parts with ver errors: Lesson 16.					

Essentials for Algebra Placement Test

Section A

Score Name _____ (Number missed) Answer each question. Part 1 >a. How many digits? **b.** What's the tens digit? 5204 c. What's the thousands digit? d. How many digits? What's the ones digit? 217 е. f. What's the hundreds digit? • For items g through k, circle each even number. **q**. 127 h. 48 **i**. 150 j. 483 k. 536 Work items I through u. I. $4 \times$ = 20 **m**. 6 × = 48 **n**. 9 × = 54 **p**. 6)42 **q**. 4)28**o.** 7 × = 21 **r**. 9)27 **s**. 8)64 **t**. 7)63 **u**. 2)12

Section A (continued)

Score (Number missed)	Name	
Part 2 Work each i	tem.	
a. 125 <u>× 6</u>	b. 3300 c. 14 <u>- 502</u> 125 <u>+ 93</u>	d. 28 \times 13
e. 3)963	f. 2)758	g . 4)1208
h. $\frac{11}{4}$ $-\frac{10}{4}$	i. $\frac{4}{5}$ j. $\frac{1}{8} \times \frac{5}{9} = \frac{+\frac{2}{5}}{-\frac{1}{5}}$	$\mathbf{k.} \frac{7}{5} \left(\frac{6}{5}\right) =$

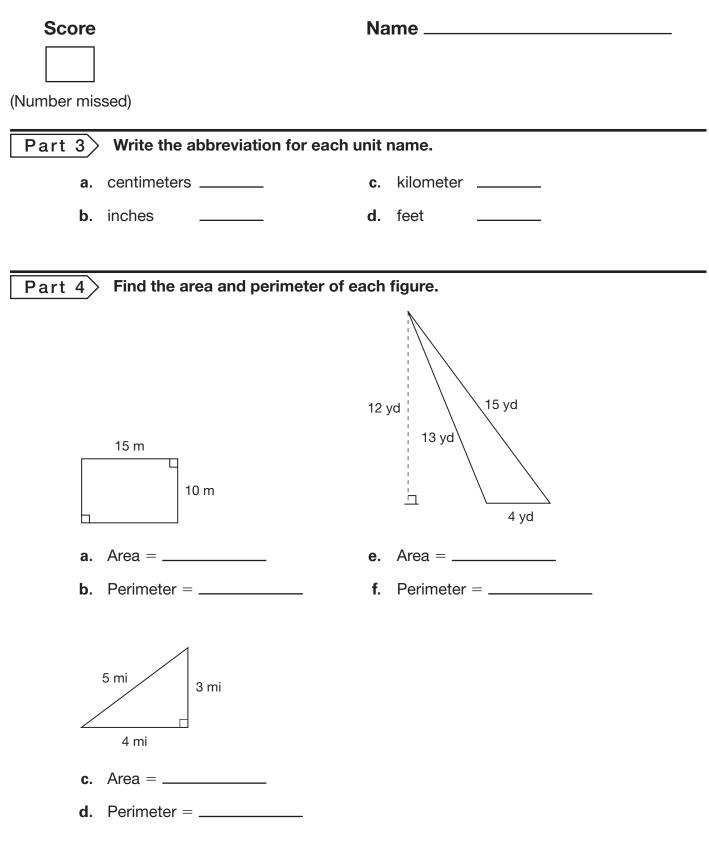
Placement Test **161**

Essentials for Algebra Placement Test

Section B

Score	Name	
(Number missed)		
	ue to the nearest whole num arest hundredth.	nber. Then round each
39.725 a	I	b
6 . 2489 c		d
0 . 513 e		f
Part 2 Write each prot	plem in a column and work it	<u>.</u>
a . 5.4 – 0.205	b. 104.2 + 9.75	c. 19 + 12.5 + 6.54
	5.0.1/ 000	
d. 6 – 4 . 15	e . 5.2 × .003	f. 142 × .7

Section B (continued)



Section B (continued)

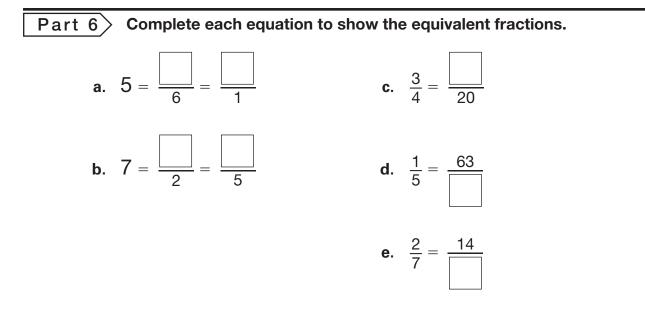
Score

Name _____

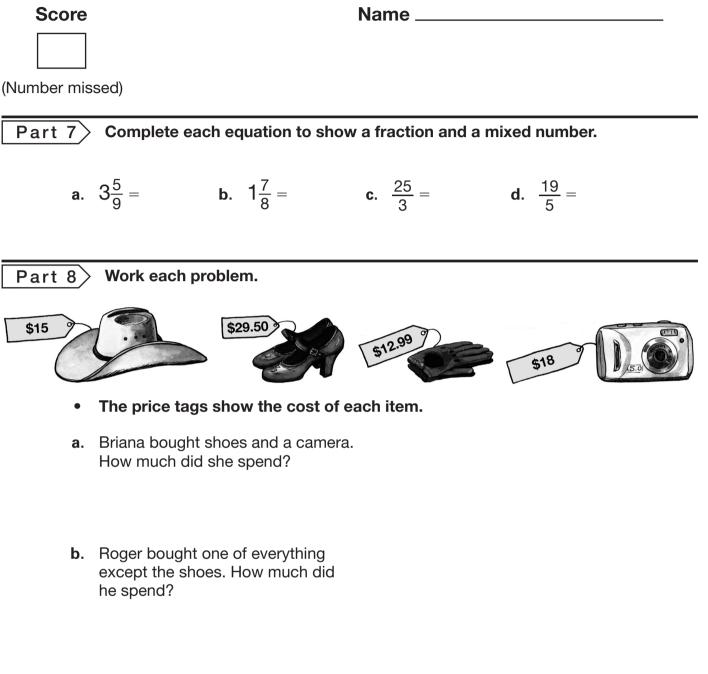
(Number missed)

Part 5 Complete each row to show the equivalent decimal, fraction, and percent.

	Decimal	Fraction	Percent
a.	4.02		
b.		<u>8</u> 100	
C.			70%
d.			5%
e.		<u>100</u> 100	



Section B (continued)



- **c.** Maria had \$40. She bought the shoes. How much did she have left?
- d. Kahlil bought the hat and the gloves. He gave the clerk \$30. How much change did he get back?

