

Welcome to



IMPACT Social Studies gathers everything you need in one easy-to-use Online Teacher Center. Stay fully aligned to both Indiana Academic Standards for Social Studies and the C3 Framework while you easily manage and organize your classroom, and create engaging lessons, presentations, and assignments. The Online Student Center provides students with access to interactive content, which leads to greater understanding and connection.

For the Teacher:

A fully customized Indiana History Explorer Magazine for Grade 4 aligns your instruction to the Indiana Academic Standards for Social Studies.

Lesson plans and materials come ready-to-go to save you time, or can be easily customized.

Differentiation strategies and superior ELA and EL resources support you to reach every learner.

Assessments can be assigned with a simple click and provide students with a dynamic SBAC and PARCC-like experience. Assessments can be edited, added to or items removed for a true personalized assessment. Reports help you track individual student and class progress toward mastery.

Outside content and resources can easily be added to the experience.

Professional development videos support instruction and best practices.

For the Students:

Interactive timelines and maps anchor students in the time and place of the narrative and provide global perspectives.

Relevant videos deliver dynamic commentary to enrich the learning experience.

Interactive Word Play activities develop vocabulary and help all students access content.

The student eBook provides students with tools to highlight, annotate, and closely read historical narratives and primary sources.

WHAT IS IMPACT DIGITAL?

IMPACT is for Teachers and Students

IMPACT is Adaptable

IMPACT is Easy to Use

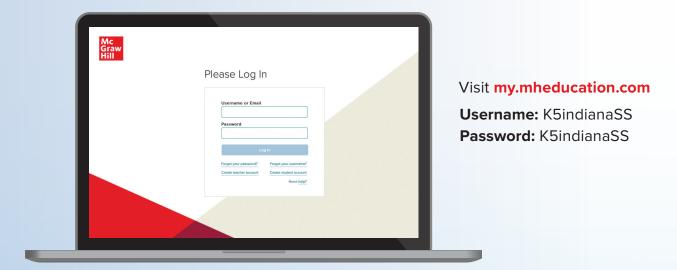
IMPACT is Customizable



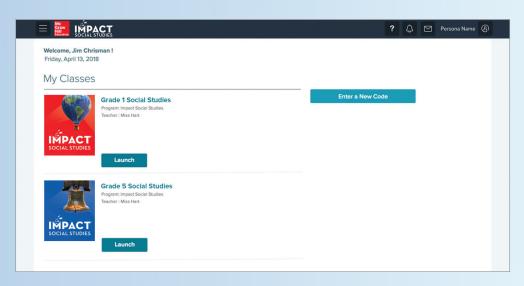
GO TO mheonline.com/indiana

Are you ready to make an *IMPACT*?

Log in to the IMPACT Social Studies digital book bag.

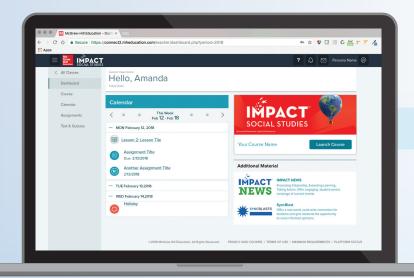


All of the print student and teacher materials are available digitally, plus more! Choose your grade level and click the launch button.

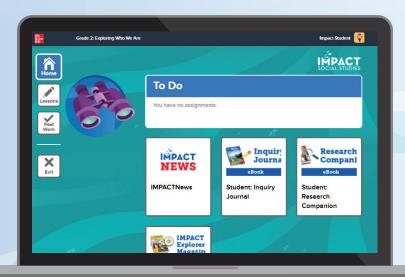


All of the Print Plus More!

Vocabulary games, interactive maps, and timelines are found digitally. Chapter and lesson videos enhance the student experience. Teachers can add their own content.



Teacher Experience



Student Experience



CLICK COMPLETE PRINT and DIGITAL FIDELITY

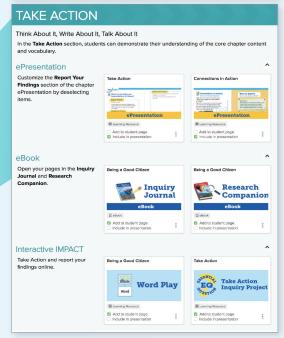
Digital resources invite students to explore new people, places and ideas and to engage with content, enhance students' critical thinking skills, and inspire students to learn more.

THESE RESOURCES INCLUDE:

- · eBooks that can be accessed anywhere, anytime
- ePresentations to extend learning
- Interactive IMPACT to make content come alive and fun for students







ENGAGE

- Introduce content vocabulary with Explore Words
- Share a Chapter or Lesson video to spark interest
- Start students on their inquiry journey

INVESTIGATE

- Display content for whole class instruction
- Access all student materials digitally
- Stay up to date with the current events site, *IMPACT* News

REPORT AND TAKE ACTION

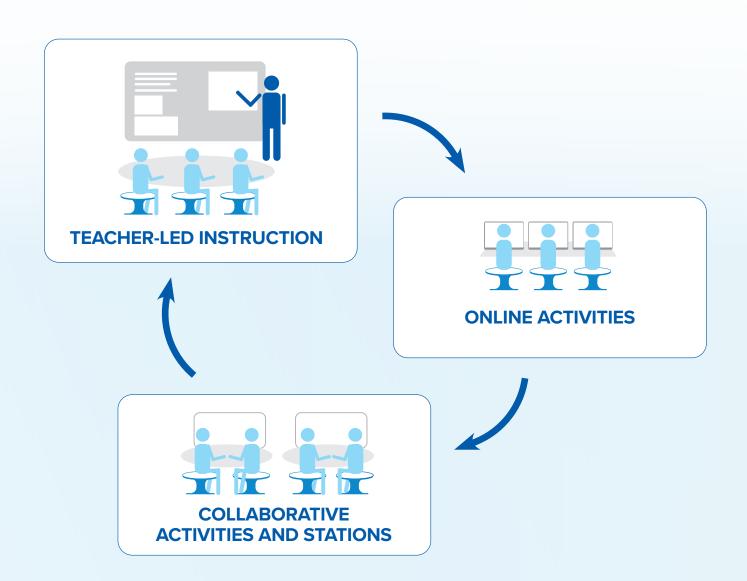
- Encourage students to make an IMPACT in their own communities with Connections in Action
- Assign Word Play activities for student to demonstrate their understanding of chapter vocabulary
- Interactively report findings and cite evidence from investigations

BLENDED-LEARNING with *IMPACT*

Enhance instruction with the right mix of print and digital resources.

IMPACT's digital and print resources can be used to personalize student learning according to their individual needs.

Through the use of the program components, you can assess and identify student strengths and areas of growth. Meet each student where they are by providing their perfect place, path, and pace!



Video + Explorer Magazine + Graphic Organizer







Inquiry Journal + Investigate Online






ePresentation + Graphic



Graphic + Organizer



Research Companion



DEPTH of ASSETS

Digital Tools at mheonline.com/indiana

ENGAGE

Resources in **Engage** will help you launch students on their investigative journeys.

ePresentation

Share a **Chapter** or **Lesson** Video to spark student interest.

Introduce content vocabulary with Explore Words and Song Connections.

Launch the Inquiry Project to promote collaboration.

eBook

Click on the icon to access the **Inquiry Journal** to start students on their journey.

Interactive IMPACT

Assign student content, including digital-only content.

Resources include:

- · Engage with the EQ
- · Chapter Video
- Inquiry Project
- Lesson Question
- Talk About It
- Analyze the Source
- Inquiry Tools Graphic Organizer (Printable and Online)

INVESTIGATE

The **Investigate** section includes chapter, lesson, and additional resources related to the topic.

ePresentation

Display chapter-level content for whole class instruction.

Model how to edit Inquiry Tools Graphic Organizers.

Display Research It tiles.

Share Lesson Videos for further enrichment on lesson topics.

Project and read IMPACT Explorer Magazine articles to deepen student understanding.

eBook

Access the Research Companion and IMPACT Explorer Magazine online.

Interactive IMPACT

Explore interactive Time Lines, iMaps, and InfoGraphics.

Stay up to date on current events with IMPACT News.

Access the More to Investigate section to extend student learning.

REPORT AND TAKE ACTION

In the Report Your Findings section, students demonstrate their understanding of the chapter content and vocabulary.

ePresentation

Provide a checklist to make sure students have covered all areas of the **Inquiry Project** with **EQ** Take Action.

Encourage students to find ways to make an **IMPACT** in their own communities with Connections in Action.

eBook

Click the icon to access the Inquiry Journal to Take Action.

Click the icon to access the Research Companion for Connections in Action.

Interactive IMPACT

Assign Word Play activities to give students the opportunity to demonstrate their understanding of chapter vocabulary.

Wrap up students' investigations with Report Your Findings.

PROFESSIONAL LEARNING with IMPACT

Teach with Confidence.

At McGraw Hill, we are your partner in professional learning. From point-of-use expert videos to point-of-use teacher support notes to Professional Development whitepapers, you will be well supported throughout the instructional journey.

Point-of-Use Teaching Support

Point-of-use quick tips and features designed to give you the confidence to be the expert in the subject area are found in both the print and digital Teacher's Editions. They are designed to provide support at the teaching moment.

Ongoing Professional Learning

IMPACT Social Studies brings the experts to you by providing learning modules that focus on a set of best practices in social studies pedagogy, such as:

- How to teach with primary and secondary sources
- How to support Language Learners in the content areas
- How to teach with and for inquiry in social studies
- How to address sensitive topics in your classroom





Digital Tool notes help you determine how and why to blend your students' learning experience.



Chapter Videos:

For every chapter, there is a chapter video found in the **ENGAGE** section. Hosted by real children, the videos help students explore chapter content, tying back to the chapter's Essential Question. Using these videos to open the chapters helps students build background and better understand chapter content.





Lesson Videos:

Found in the **INVESTIGATE** section, and when appropriate, these videos are carefully curated from sources such as BBC. Students can explore people, places and events and deepen their understanding of content at point of use!







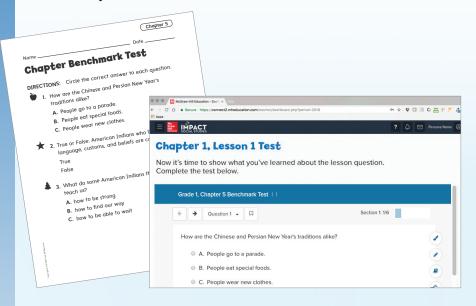
DCLICK ASSESSMENT

Prepare Students for the ILEARN

IMPACT's frequent and measurable assessment is the cornerstone of effective teaching as it shines a light on areas of mastery and helps to drive instruction.

Formal assessment includes multiple choice, short response, and extended response. The tests can be taken directly online or printed off for a paper and pencil task.

Available assessments include pretests, benchmark tests, lesson tests, chapter tests, mid-year and end-of-year tests.



ASSESSMENT

Assessment of student learning is informed by formative discussion, writing prompts, and lesson specific rubrics to measure student comprehension of the core content, engagement, and students' application of Inquiry Tools!



Effective social studies programs provide daily opportunities for students to gain new knowledge, produce questions and ideas, and receive feedback to keep them immersed in a productive cycle of learning.

-Emily Schell, Ph.D., IMPACT Program Author



ASSESSMENT with IMPACT


Know what your students know.

The flexible formal and informal paths included in the *IMPACT Social Studies* program are built on the understanding that **students thrive on feedback** from their teachers and peers. This builds a foundation for success on the ILEARN at the end of the year.

IMPACT provides daily opportunities for students to gain new knowledge, produce questions and ideas, and receive feedback to keep them immersed in a productive cycle of learning.

IMPACT's data-driven, real-time information helps teachers make sound teaching decisions on the spot and across the school year. When decisions are informed by the right data at the right time, the needs of your students reside at the center.

The assessment of student learning is informed by state standards and national frameworks to help **all students** prepare now for **college**, **career**, **and civic life**.









For more information, please contact your Indiana Sales Team.

Dr. Neal McCutcheon

Northwestern Indiana 765-655-6024 neal.mccutcheon@mheducation.com

Bill Miller

Northeastern Indiana 317-518-2551 bill.miller@mheducation.com

Tony Johnson

Southwestern Indiana 812-698-1873 tony.johnson@mheducation.com

Shannon Saul

314-526-7621

Southeastern Indiana shannon.saul@mheducation.com

To sample digitally, go online to my.mheducation.com.

Username: K5indianaSS Password: K5indianaSS

