

Access Connect from your Mobile Device in Canvas

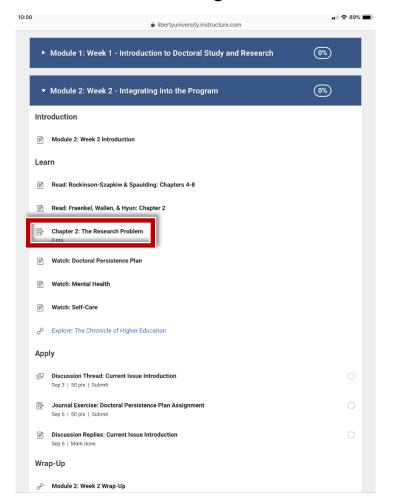
Liberty University Digital Training Series

Student



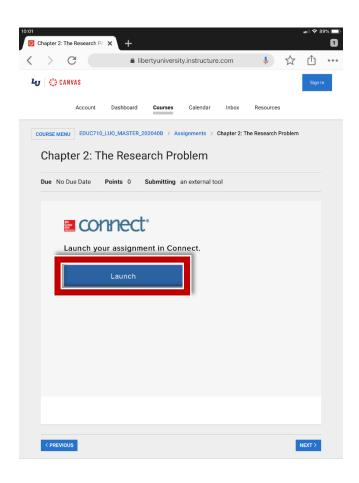
Log into your Canvas Course from your mobile device's web browser or the Canvas app. Click on a Connect assignment.

Note: If this is your first time accessing Connect this term, you will be taken through the registration process. Connect mobile access is best configured for a tablet browser.



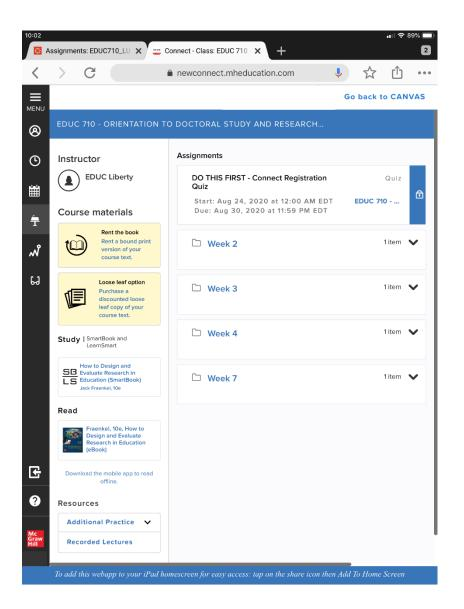


Click "Launch" to continue from Canvas to Connect.



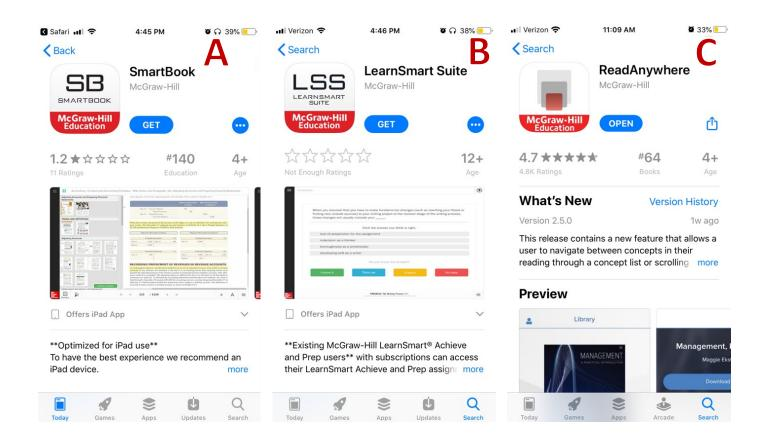


Your mobile browser will open a new tab where you can access your Connect section homepage.



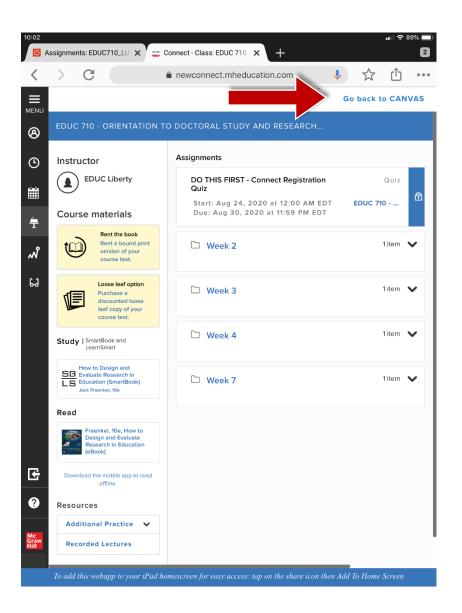


If you access a Smartbook (A) or a LearnSmart Achieve (B) Assignment, you will be directed to download those specific apps. If you access your course's textbook or a SmartBook 2.0 assignment, you may be directed to the Read Anywhere app (C).





Click "Go back to Canvas" when you are ready to return to Canvas.



Support and Resources

TECH SUPPORT & FAQ:

CALL: (800) 331-5094

EMAIL & CHAT:

mhhe.com/support

MONDAY-THURSDAY: 24 hours

FRIDAY: 12 AM - 9 PM ET

SATURDAY: 10 AM - 8 PM ET SUNDAY: 12 PM - 12 AMET

SUBMIT A SUPPORT TICKET:

https://mhedu.force.com/CXG/s/ContactUsWebForm

FIND MORE SUPPORT:

connectstudentsuccess.com

FIND MORE TIPS:

mhhe.com/collegesmarter