


# Adaptive Learning Assignment in Connect

**Business Communication** 



# Provide a learning experience that adapts to the unique needs of each learner

Available within Connect and Connect Master, Adaptive Learning Assignments provide each student a personalized path to learning concepts instructors assign in their course. The assignments continually adapt to the individual, identifying knowledge gaps and focusing on areas where remediation is needed. All adaptive content—including questions and integrated concept resources—is specifically targeted to, and directly aligned with, the individual learning objectives being assessed in the course.

#### Instructor Features Include:

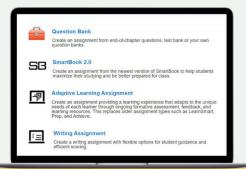
- Ability to assign at the sub-topic level and easily adjust estimated assignment time
- Review Assignments to address each class's weaknesses
- In-depth reports provide easy access to actionable data

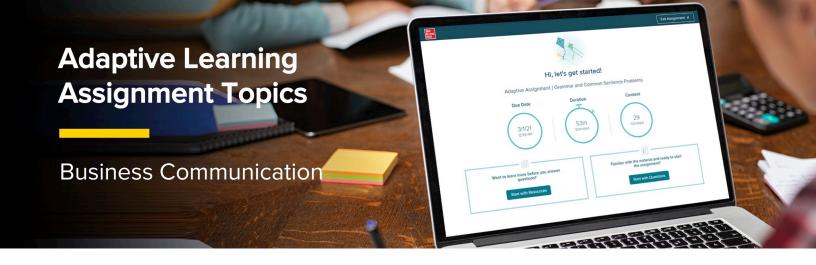
#### **Student Features Include:**

- Recharge option enables students to review concepts independently
- Built for all learners, with enhanced color contrast, keyboard navigation, and screen reader support, among other improvements
- Mobile access for students to complete assignments on the free ReadAnywhere app

#### How to Access Your ALAs

- Log in to your Connect course
- Go to Add Assignment and choose Adaptive Learning Assignment
- Select the Assignment Type and Content
- Set your assignment policies
- Assign your ALA to give your students an adaptive learning experience in Connect





## Adaptive Reading, Grammar, Writing and Research

#### Writing Process

The Writing Process • Generating Ideas • Planning and Organizing • Drafting • Revising • Editing, Proofreading, and Formatting Texts

#### **Critical Thinking**

Reading to Understand • Critical Reading and Evaluating Visual Information

#### **Research Process**

Developing and Implementing a Research Plan • Evaluating Information and Sources • Integrating Source Material into a Text • Using Information Ethically and Legally

#### Reasoning and Argument

Developing an Effective Thesis or Claim • Using Evidence and Reasoning to Support a Thesis or Claim • using Logos (Logic) to Persuade Readers • Using Ethos (Credibility) to Persuade Readers • Using Pathos (Emotion to Persuade Readers

#### **Grammar and Common Sentence Problems**

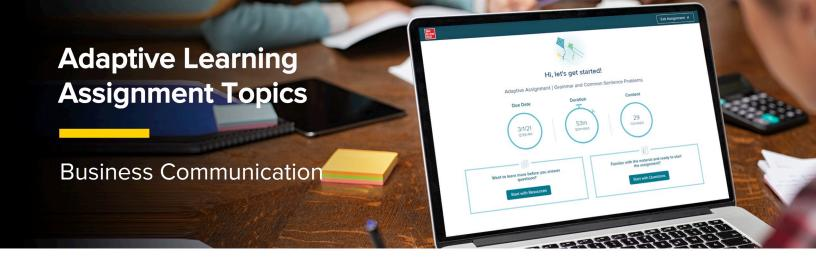
Parts of Speech • Phrases and Clauses • Sentence Types • Sentence Fragments • Fused (Run-on) Sentences and Comma Splices • Pronouns • Pronoun-Antecedent Agreement • Pronoun Reference • Subject-Verb Agreement • Verbs and Verbals • Adjectives and Adverbs • Dangling and Misplaced Modifiers • Mixed Constructions • Verb Tense and Voice Shifts

#### **Punctuation and Mechanics**

Commas • Semicolons • Colons • End Punctuation • Apostrophes • Quotation Marks • Dashes and Parentheses • Hyphens and Spelling • Abbreviations and Symbols • Capitalization • Italics • Numbers

#### **Style and Word Choice**

Wordiness • Sentence Variety • Coordination and Subordination • Faulty Comparisons • Word Choice • Clichés, Slang, and Jargon • Parallelism



#### **Multilingual Writers**

Helping Verbs, Gerunds and Infinitives, and Phrasal Verbs • Nouns, Verbs, and Objects • Articles • Count and Noncount Nouns • Sentence Structure and Word Order • Verb Agreement • Participles and Adverb Placement

#### **Documenting Sources**

Using the MLA Documentation Style • Using the APA Documentation Style • Using the Chicago Documentation Style • Using the CSE Documentation Style

#### **Writing Strong Paragraphs**

Using Patterns of Development • Achieving Paragraph Unity • Achieving Coherent Paragraphs • Writing Fully Developed Paragraphs • Writing Strong Introductory and Concluding Paragraphs

### **ALAs are Available in Connect for the Following Titles**

